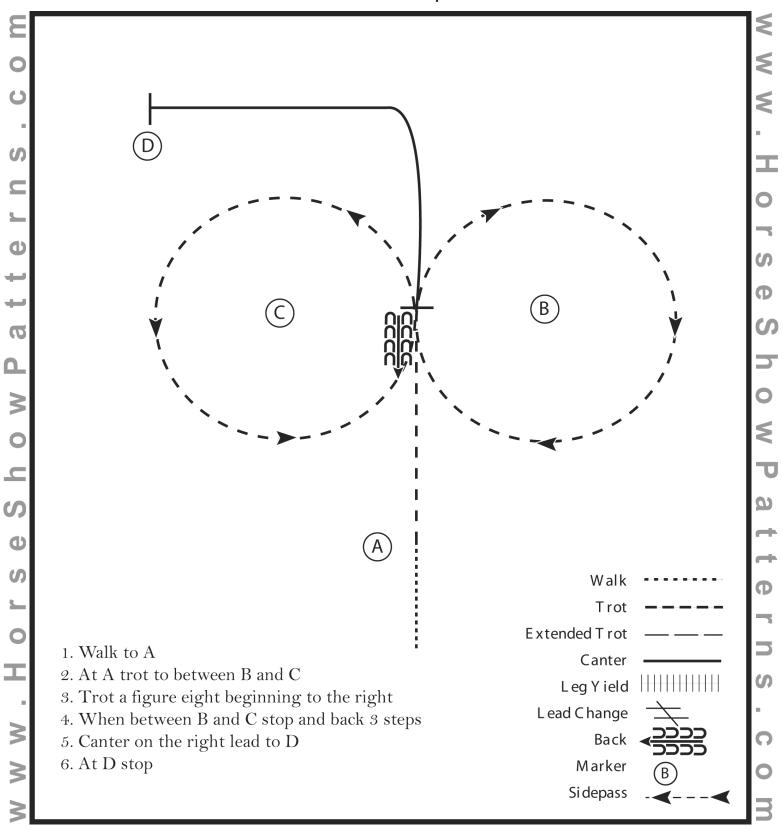
Hunt Seat Equitation (NQHA, AQHA L1 Amateur, L1 Youth)

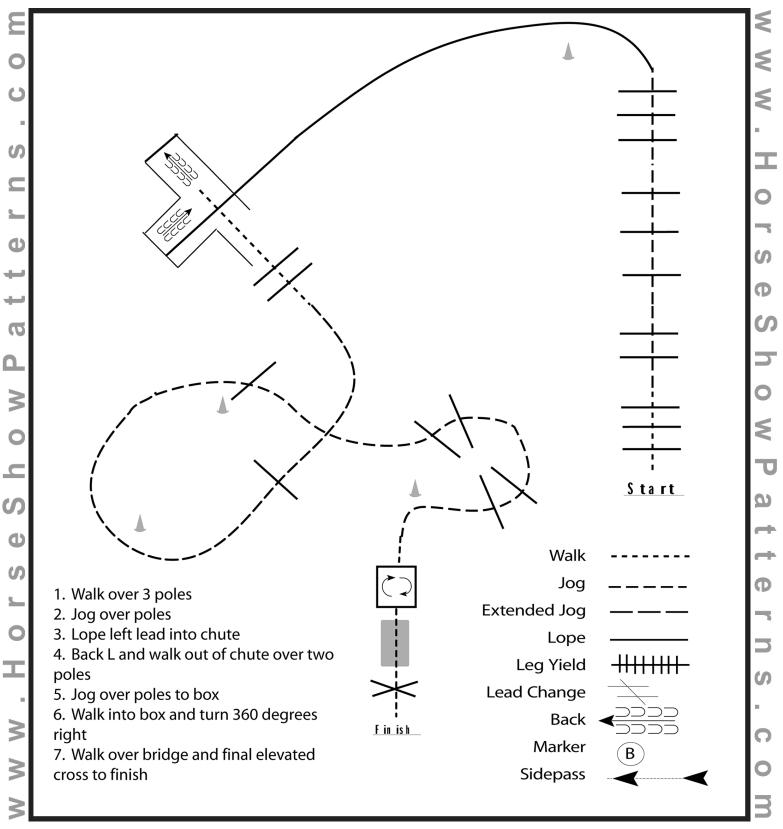
Show Date: 14-15 april 2018



[HSE/1-4]

Trail (NQHA, L1 Open, L1 Amateur, L1 youth)

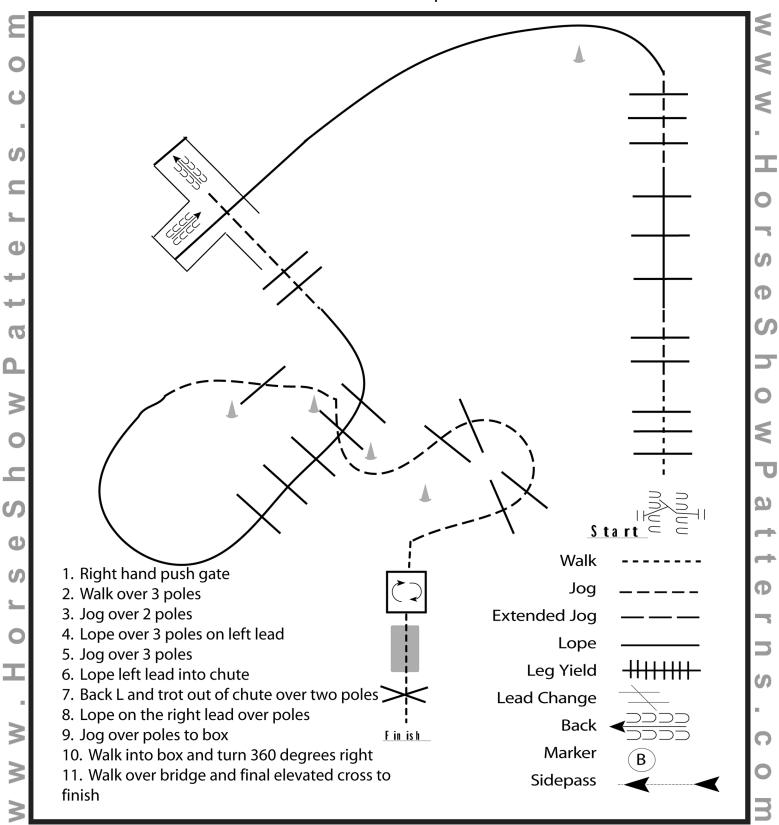
Show Date: 14-15 april 2018



[T/1-12]

Trail (AQHA Amateur, AQHA Youth, AQHA Open)

Show Date: 14-15 april 2018

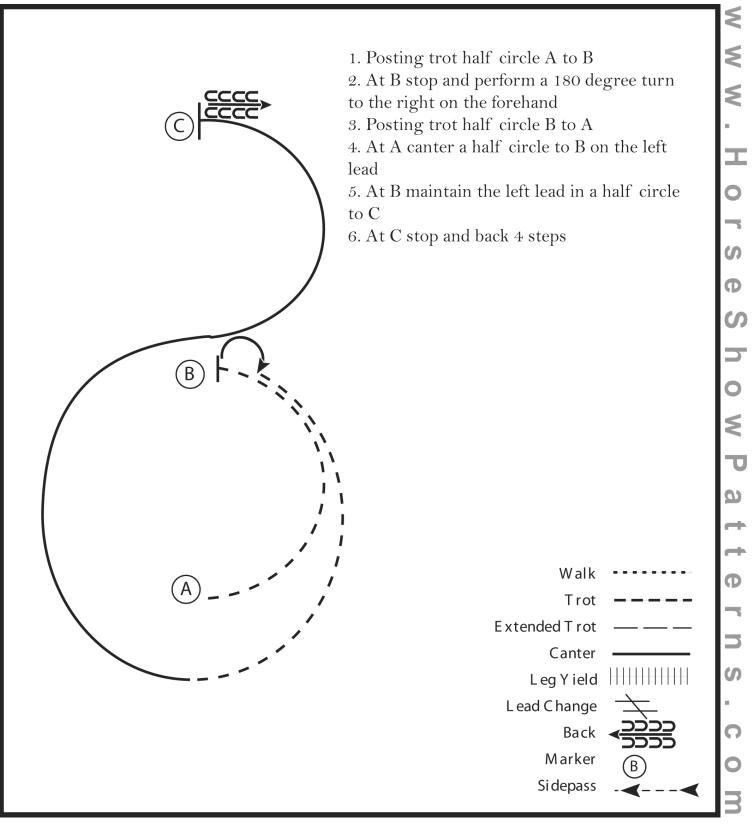


[T/3-9]

Hunt Seat Equitation (AQHA Amateur, AQHA Youth)

Show Date: 14-15 april 2018

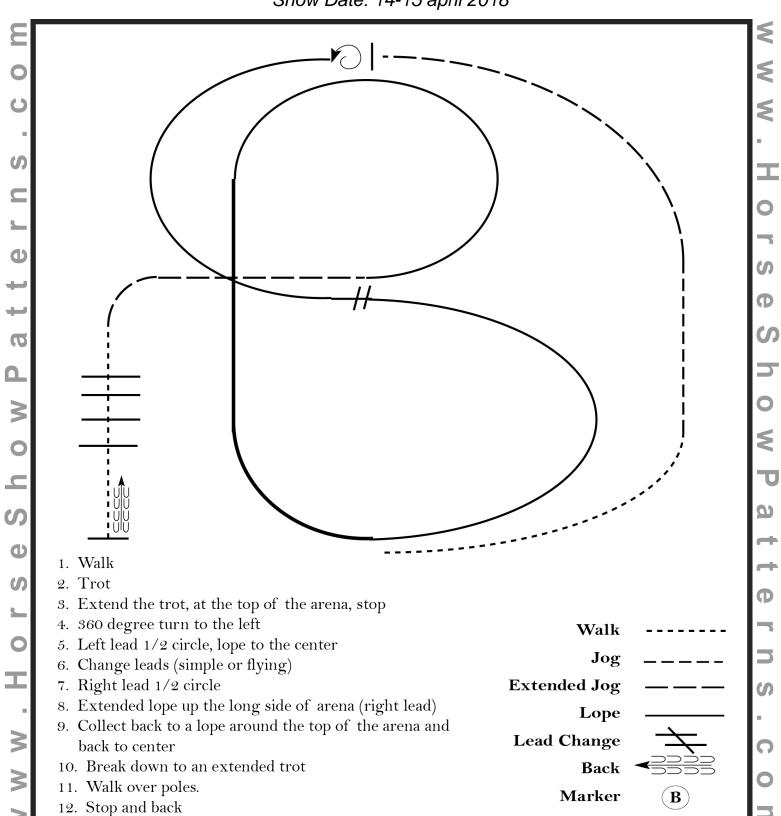
Ф



[HSE/2-7]

Ranch Riding (AQHA Amateur, AQHA Youth, AQHA Open)

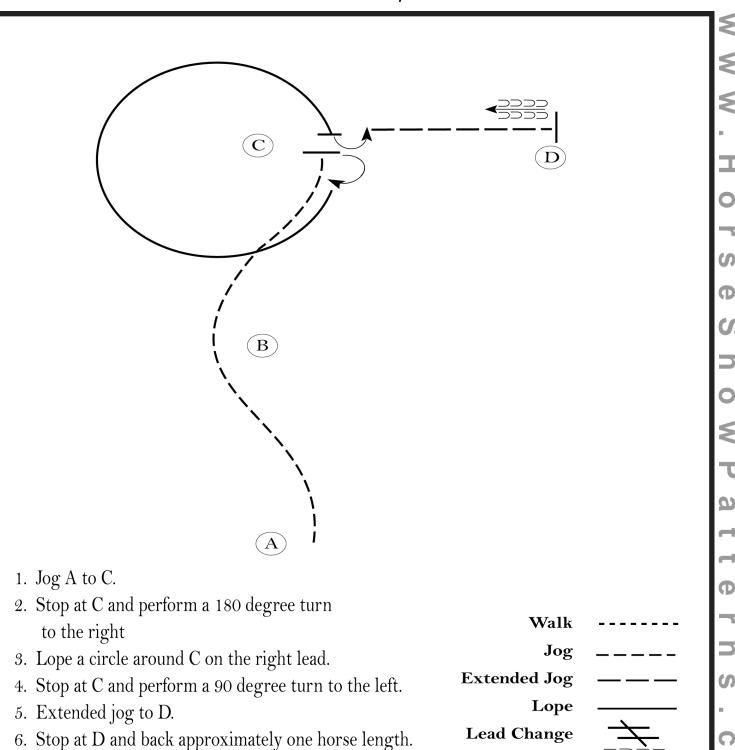
Show Date: 14-15 april 2018



[RR/1]

Western Horsemanship (NQHA, AQHA L1 Amateur, L1 Youth)

Show Date: 14-15 april 2018



Follow the instructions of your ring steward.

O

Ф

S

[WH/1-1]

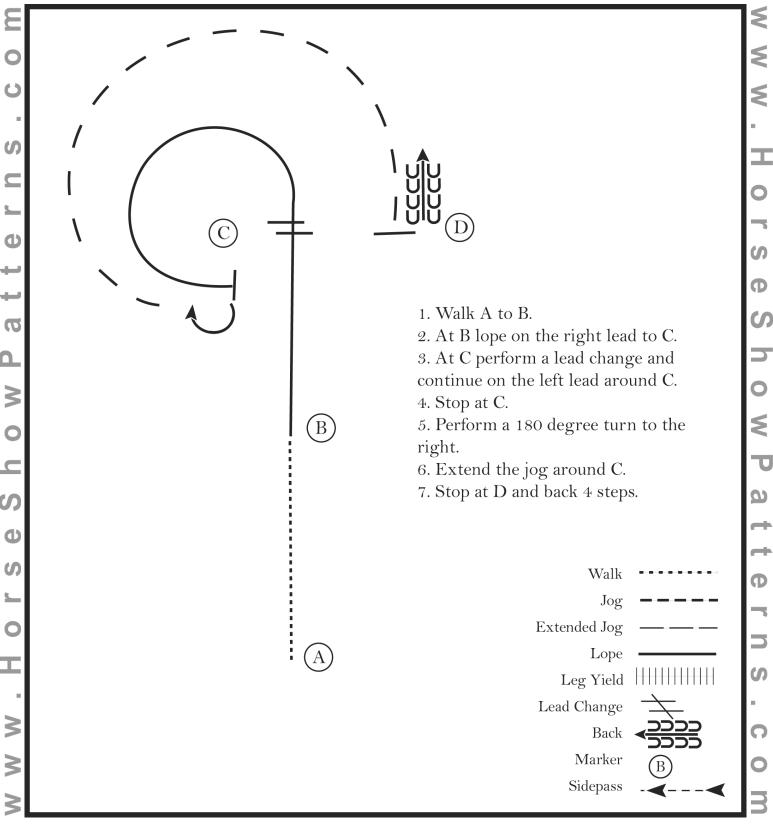
B

Back

Marker

Western Horsemanship (AQHA Amateur, AQHA Youth)

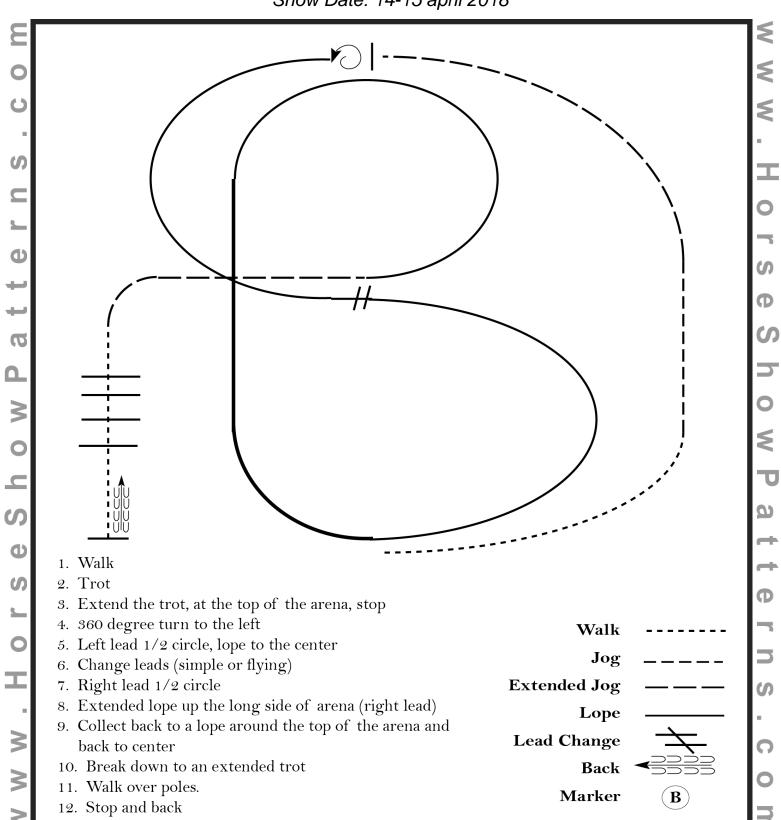
Show Date: 14-15 april 2018



[WH/2-1]

Ranch Riding (NQHA, AQHA L1 Open, L1 Amateur, L1 Youth)

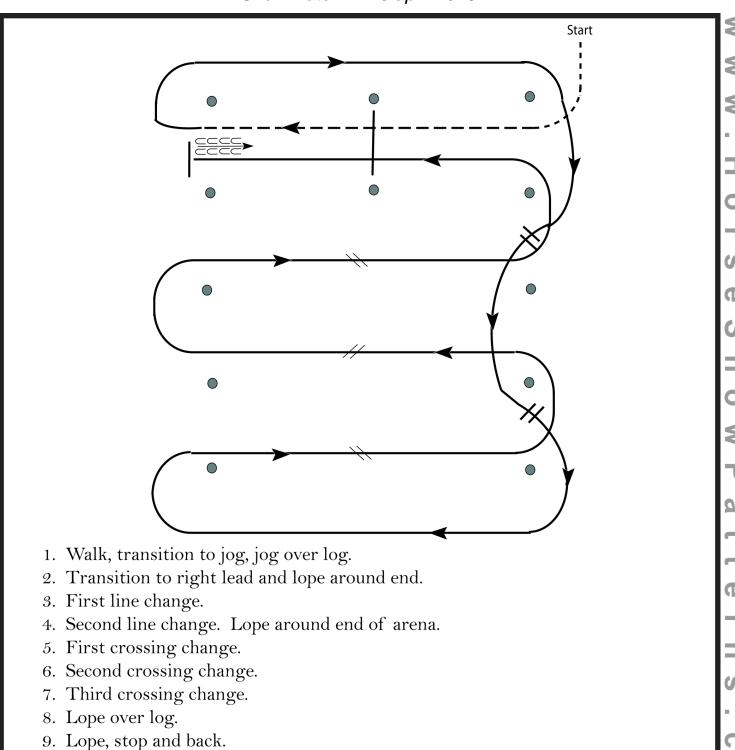
Show Date: 14-15 april 2018



[RR/1]

Western Riding (NQHA, L1 Open, L1 Amateur, L1 Youth)

Show Date: 14-15 april 2018



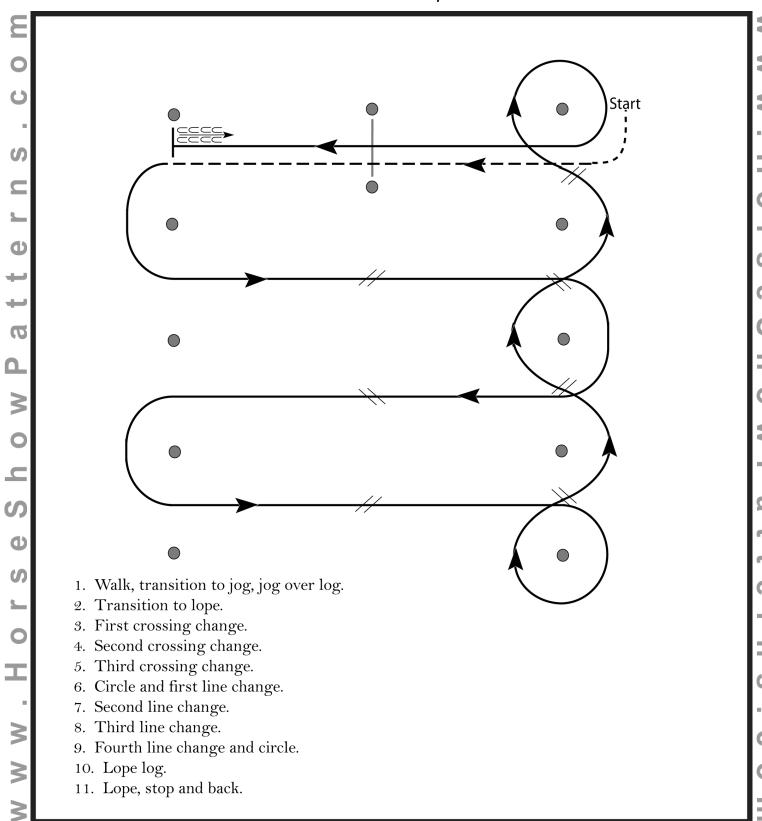
e r n

seShowPatt

[WR/GP-4]

Western Riding (AQHA Amateur, AQHA Youth, AQHA Open)

Show Date: 14-15 april 2018



O

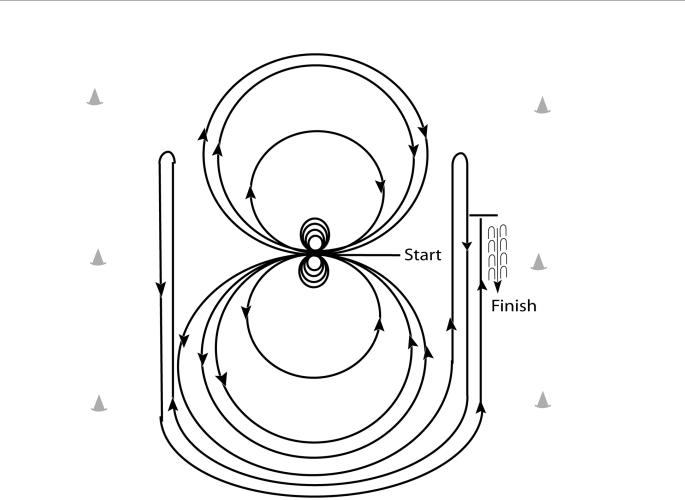
[WR/OP-2]

e Show P

AQHA/NQHA First Contest 2018

Reining (NQHA, L1 Open, L1 Amateur, L1 Youth)

Show Date: 14-15 april 2018



Horse must walk or stop prior to starting pattern. Beginning at the center of the arena facing the left wall or fence.

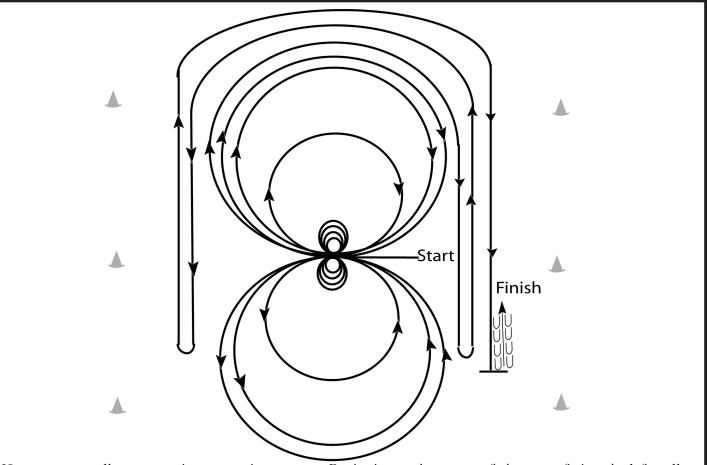
- 1. Complete four spins to the right.
- 2. Complete four spins to the left. Hesitate.
- 3. Beginning on the left lead, complete three circles to the left: the first two circles large and fast; the third circle small and slow. Change leads at the center of the arena.
- 4. Complete three circles to the right: the first two circles large and fast; the third circle small and slow. Change leads at the center of the arena.
- 5. Begin a large, fast circle to the left but do not close this circle. Run up the right side of the arena past the center marker and do a right rollback at least twenty feet (6.09m) from the wall or fence no hesitation.
- 6. Continue back around previous circle but do not close this circle. Run up the left side of the arena past the center marker and do a left rollback at least twenty feet (6.09m) from the wall or fence no hesitation.
- 7. Continue back around previous circle but do not close this circle. Run up the right side of the arena past the center marker and do a sliding stop at least twenty feet (6.09m) from the wall or fence. Back up at least ten feet (3m). Hesitate to demonstrate the completion of the pattern.

Rider may drop bridle to the designated judge.

[R/AQHAP-6]

Reining (AQHA Amateur, AQHA Youth, AQHA Open)

Show Date: 14-15 april 2018



Horses must walk or stop prior to starting pattern. Beginning at the center of the arena facing the left wall or fence.

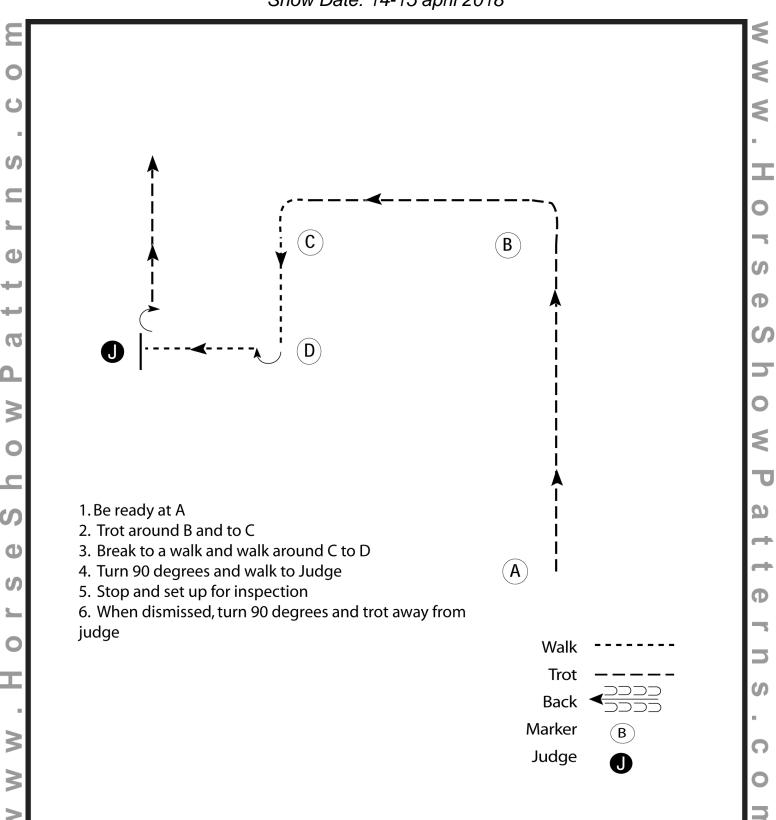
- 1. Complete four spins to the left.
- 2. Complete four spins to the right. Hesitate.
- 3. Beginning on the right lead, complete three circles to the right: the first circle large and fast; the second circle small and slow; the third circle large and fast. Change leads at the center of the arena.
- 4. Complete three circles to the left: the first circle large and fast; the second circle small and slow; the third circle large and fast. Change leads at the center of the arena.
- 5. Begin a large fast circle to the right but do not close this circle. Run straight down the right side of the arena past the center marker and do a left rollback at least twenty feet (6.09m) from the wall or fence
- no hesitation.
- 6. Continue back around the previous circle but do not close this circle. Run down the left side of the arena past the center marker and do a right rollback at least twenty feet (6.09m) from the wall or fence
- no hesitation.
- 7. Continue back around the previous circle but do not close this circle. Run down the right side of the arena past the center marker and do a sliding stop at least twenty feet (6.09m) from the wall or fence. Back up at least ten feet (3m). Hesitate to demonstrate completion of the pattern.

Rider may drop bridle to the designated judge.

[R/AQHAP-8]

Showmanship (NQHA, L1 Amateur, L1 Youth)

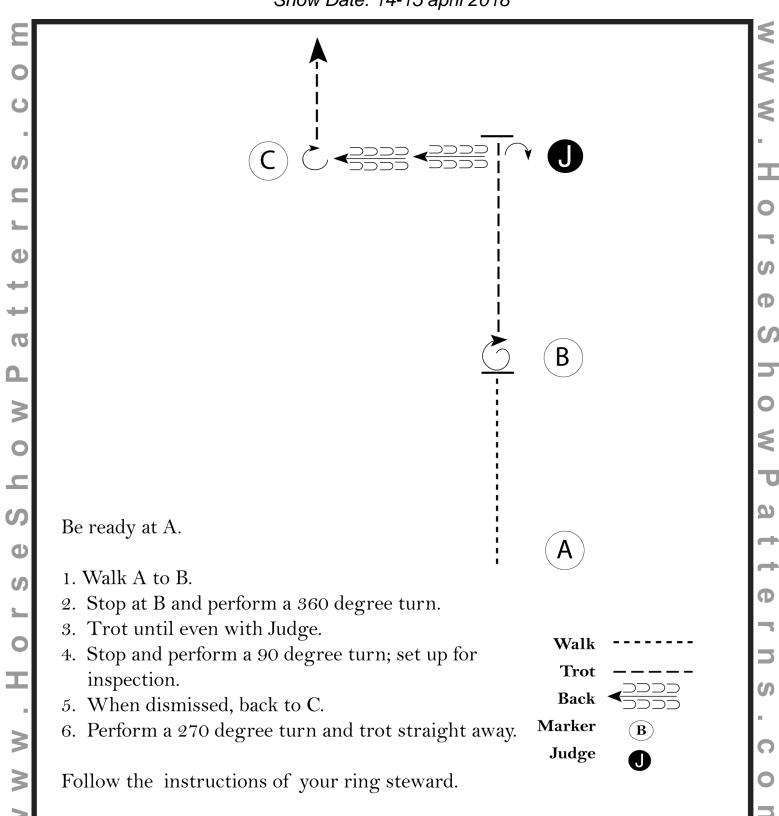
Show Date: 14-15 april 2018



[S/1-16]

Showmanship (AQHA Amateur, AQHA Youth)

Show Date: 14-15 april 2018



Pattern Provided by:

[S/2-4]